

SUMMER VACATION HOLIDAY HOMEWORK

2025-2026

CLASS: IV

ACTIVITIES



SESSION 2025-2026 **–**

DEAR PARENTS

Vacation is the time for the children to explore their myriad interest and indulge in various activities which would lead to their all-round development.

Summer Vacation is the most awaited time for both parents and kids. We have tried to keep the homework simple, informative, interesting and fun filled.

Here are a few tips for parents to act as a facilitator to help your child balance his/her eagerness in pursuing adventure, creativity and self-expression with development of responsibility.

- Make sure that you are spending quality time with your wards.
- Teach them the importance of moral value in their life.
- Motivate them to read good books.
- Encourage and help your child in shouldering responsibilities in household chores. It will aid them to be independent.
- Keeping in view the prevailing situation, indulge yourself in various indoor games with them.
- Encourage the child to wish 'Good Morning' and 'Good Night' to everybody.
- Encourage the child to speak simple sentences in English
- Talk respectfully with the child and encourage your child to do the same.
- Motivate the child to use polite words such as 'Please', 'Thank You', 'Sorry', 'May I'.
- Revise the work done in the classes.

<u>Please note:</u> Use resources (rough notebook) only which are available at home to complete all homework including project work. Prepare a systematic time table and follow it religiously from the very first day. Allow them to complete homework on their own under your guidance. Make these holidays memorable for the young learners by providing a nurtured and stimulated environment at home which is full of fun, excitement, and learning. Wish you all safe and healthy holiday ahead!





CLASS TEACHER: MS. JYOTI - 8168044231

Sr.	Subjects	Name of Subject Teacher	Phone No.
No.			
1	ENGLISH	MS. JYOTI	8168044231
2	HINDI	MS. JYOTI	8168044231
3	MATHS	MS. JYOTI	8168044231
4	SCIENCE	MS. SAKSHI	9870937753
5	SOCIAL STU.	MS. KRATIKA	8000722411
6	I.T.	MS. KRATIKA	8000722411
7	ART &	MS. JYOTI	8168044231
/.	CRAFT		

NOTE: IF YOU HAVE ANY QUERY RELATED TO ANY SUBJECT, YOU CAN CONTACT WITH SUBJECT TEACHER.





Class Teacher - Ms. Jyoti - 8168044231

NOTE: IF YOU HAVE ANY QUERY RELATED TO ANY SUBJECT, YOU CAN CONTACT WITH CLASS TEACHER.

<u></u>	C1-14-	TT	
Sr.	Subjects	Homework	
No.			
1	ENGLISH	Reader	
		Read Poem (Block City) from book.	
		Grammar	
		Complete Ch-4 (Adjective) in your book.	
		Do worksheet 1 to 6 given on Pg.39 to 44.	
2	HINDI	पाठयपुस्तक	
		पाठ-3 (दूसरी अक्ल) अपनी किताब से पढ़ें व उसके शब्दार्थ और प्रश्न उत्तर कापी	
		याद करें।	
		<u>व्याकरण</u>	
		पाठ-४ शब्द भंडार (पर्यायवाची शब्द, विलोम शब्द)	
3	MATHS	Try to do SOF (International Mathematics Olympiad Questions) (
		Ch-1(Large Numbers), 2(Addition and Subtraction of Large	
		Numbers) and 13 (Data Handling) in book and Notebook.	
		Learn tables 2 to 20	
4	SCIENCE	1. Make a working model of Balanced diet. (Healthy life Science	
		project)	
		2. Draw a well labelled diagram of Photosynthesis given on pg n	
		30	
		3. Solve the worksheet given in science book.	

5	SOCIAL SCIENCE	Objective: Learning about the important rivers that begin in the Himalayas in a fun and creative way!	
		1: Scrapbook or Booklet work. Materials Needed: A4 sheets, colors, glue, scissors, old magazines/newspapers, map (optional)	
		 Instructions: Cover Page: Title – "Rivers of the Himalayas" and your name/class. Which are the Himalayan Rivers?	
		bathing, etc.6. Save Our Rivers:Draw or write one way we can help keep rivers clean.	
6	I.T	Parts of a Computer Draw and Label These Basic Parts of a Computer:	
		 Monitor – Shows what is happening on the computer (like a TV screen). CPU (Central Processing Unit) – The brain of the computer. Keyboard – Used for typing letters and numbers. Mouse – Helps to click, point, and select items on the screen. Speakers – Play sound and music. Printer – Prints out work done on the computer. 	
		Note – use a scrap book to complete the homework and make it near and colourful.	
7	Art & Craft	 Complete page no 6 to 20 in art book. Make 2 still life by colour pencil. 	
	DO YOUR WO	ORK IN NEAT AND CLEAN HANDWRITING	



GD GOENKA INTERNATIONAL SCHOOL

SESSION: -2025-2026

Grade -IV Name

Adjective

Fill in the blanks with the most suitable adjective.

hap	py funny tall fluffy red cold sunny colorful little shiny
a)	The cat slept on the couch.
b)	She wore adress to the party.
c)	Thetree swayed in the wind.
d)	Mybrother loves chocolate ice-cream.
e)	Theflowers bloomed in the garden.
f)	We saw amovie at the theatre.
g)	Theballoon floated in the sky.
h)	Thedog wagged its tail.
i)	He drank aglass of milk.
j)	It was aday.

b) Th	the hunter killed the son of the lady. The poet got married with a princess. The maid cooked for the bride.
c) Th	e maid cooked for the bride.
	in initial cooling for the original contract.
d) My	y sister knows your wife and niece.
e) <u>He</u>	goes to office in his car.
f) Th	ne <u>mother</u> loved her <u>doughter</u> very much.
choose	e the correct option and fill in the blanks:
a) I sa	aw a gaggle of(goose/geese)
b) A p	oack ofattacked the cow.(wolf/wolves)
c) My	yis a gift from my friend.(watch/watches)
d) Did	d you see those chasing the robber. (policeman/policemen)

Pronouns

Words used in place of Nouns are called 'Pronouns'.

Circle the pronouns in each sentence.

- 1. Ronnie has new shoes. He loves them a lot.
- 2. The new teacher is so friendly. She is kind to everyone.
- 3. Paul and Sherry work at a bakery. They love working there.
- The girl walked down the hall and dropped her book.
- My family likes to play games in our living room.
- The rabbit wriggled its nose at me.
- My mother likes red roses. She also likes tulips.
- We went on a picnic on Sunday.
- 9. I put the book on the shelf.
- 10. They are twins.
- 11. She gave her sister a blanket.
- 12. He replaced the broken light bulb.
- 13. She sold her old toys at a yard sale.
- 14.1 like the soup. It is delicious.
- 15. Your uncle is taking us to the library this afternoon.
- 16. The teacher gave him a new pencil.
- 17. My name is Ronnie and I am from France.
- 18. Thomas loves playing soccer. He is the best player in his class.



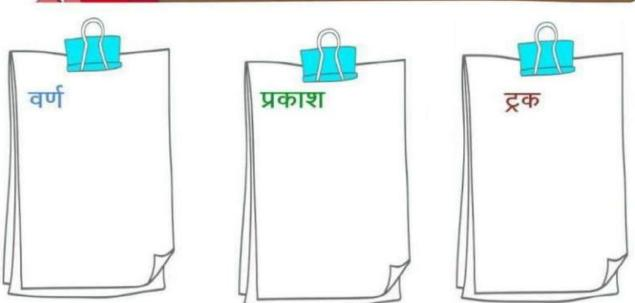


नाम...... कक्षा — 3

सोचिए समझिए और करिए — प्रश्न 1— 'र' कई तरह से लिखते हैं। शब्द पढ़ो और सही जगह में

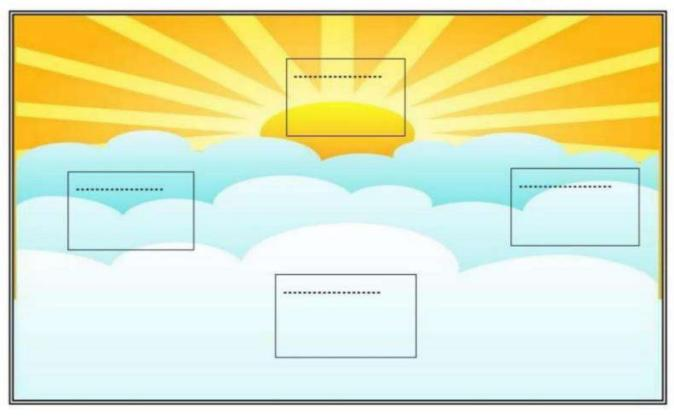
लिखो-

क्रम , राष्ट्र , पर्व , उम्र , कार्य , फर्क , मैट्रो , शर्म , ड्रम , प्रातः



प्रश्न 2- दिशाओं के नाम लिखो -





- (क) सूर्य से निकलता है और में डूबता है।
- (ख) हिमालय भारत के में है।
- (ग) कन्याकुमारी भारत के में है।

प्रश्न 3— हिन्दी के समाचार—पत्र और पत्रिकाएँ पढ़ो। किन्हीं दो के नाम लिखो।

समाचार-पत्र

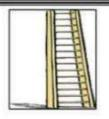
पत्रिकाएँ

6 — चित्र देख कर निम्न वर्ग पहेली में उनके नाम ढूँढो और खानों में भी रंग भरो—















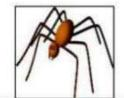




















Worksheet 1

- 1. Write the number names of the given numbers
 - a) 75,806
 - b) 96,003
- 2. Write the numeral for the following number names
 - a) Six lakhs thirty five thousand five.
 - b) Twenty five lakhs seven hundred.
- Fill in the blanks.
 - a) Predecessor of 14,564 is _____.
 - b) Largest 5- digit number is ______.
 - c) 99,999 is the predecessor of _______.
 - d) How many tens make a thousand? _____.
- 4. Write the expanded form for the following
 - a) 52,456
 - b) 78,963
- 5. Write the standard form for the following.
 - a) 4x10,000 + 2x1000 + 5x10
 - b) 6x1,00,000+5x100
- 6. Find the greatest number formed by using digits 3, 0, 8, 1 and 6.
- Write the least number that can be formed by using digits 6, 5, 0, 2, 7.
- 8. Arrange in ascending order: 35353; 53535; 33355; 35553; 53335
- Arrange in descending order: 28056; 85263; 45632; 14896;
 23658

			or of the following 787	
7.	Form the greatest	and smallest 4-d	igit numbers with g	given digits.
8.	Arrange each of th	ne following in de	scending order.	
a)	3,638, 5,120, 845, 4	l,133		
b)	2,002, 2,023, 2,046	, 2,071		
c)	745, 3,445, 434, 4,5	523		
d)	7,118, 6,232, 5,261	, 6,318		
9.	Form four differe	nt numbers with g	given digits	
a)	5	2	6	0
b)	8	9	0	4
c)	5	1	7	3





Activities

- 1. Make a useful thing with waste material like: pan stand, wall hanging or any other decorative items.
- 2. Make a beautiful chart based on Independence Day.
- 3. Make a beautiful Mandala on cardboard with molding clay.

