

JUNE 2025 SUMMER VACATION HOLIDAY HOMEWORK 2025-2026

CLASS : III



SESSION 2025-2026 -

Vacation is the time for the children to explore their myriad interest and indulge in various activities which would lead to their all-round development.

Summer Vacation is the most awaited time for both parents and kids. We have tried to keep the homework simple, informative, interesting and fun filled.

Here are a few tips for parents to act as a facilitator to help your child balance his/her eagerness in pursuing adventure, creativity and self-expression with development of responsibility.

- Make sure that you are spending quality time with your wards.
- Teach them the importance of moral value in their life.
- Motivate them to read good books.
- Encourage and help your child in shouldering responsibilities in household chores. It will aid them to be independent.
- Keeping in view the prevailing situation, indulge yourself in various indoor games with them.
- Encourage the child to wish 'Good Morning' and 'Good Night' to everybody.
- Encourage the child to speak simple sentences in English
- Talk respectfully with the child and encourage your child to do the same.
- Motivate the child to use polite words such as 'Please', 'Thank You', 'Sorry', 'May I'.
- Revise the work done in the classes.
 - a. <u>Please note:</u> Use resources (rough notebook) only which are available at home to complete all homework including project work. Prepare a systematic time table and follow it religiously from the very first day. Allow them to complete homework on their own under your guidance. Make these holidays memorable for the young learners by providing a nurtured and stimulated environment at home which is full of fun, excitement, and learning. Wish you all safe and healthy holiday ahead!

Class Teacher - Ms. Jyotsana - 7015904675

NOTE: IF YOU HAVE ANY QUERY RELATED TO ANY SUBJECT, YOU CAN CONTACT WITH CLASS TEACHER.

holiday

Homework

Sr. No.	Subjects	Homework
1	ENGLISH	Reader
		Read Ch-2 (Miss Dobson and It is 7 th April Today)
		from book and Learn Word-Meanings and Questio
		– Answers from notebook.
		Grammar
		Complete Ch-4 (Pronoun) and Ch-5 (Adjective) in
		book.
		Do Worksheet 1 to 5 given on Pg. no 31 to 36 in
		book.
2	HINDI	पाठय-पुस्तक
		पाठ-3 व पाठ 4 (मैं चॉकलेट हूँ व ऑके बाके) अपनी किताब से पढे व उसके शब्दार्थ
		प्रश्न उत्तर कॉपी से याद करें
		व्याकरण
		1. पाठ-5 (लिंग बदलो अपनी किताब से याद करें - लड़का से हाथी)
		2. पाठ-6 (वचन बदलो अपनी किताब से याद करें - केला से पुस्तक)
3	MATHS	Do book exercise of Ch-2 (Addition) in book.
		Learn tables 2 to 15
4	EVS	Read Ch-3 (People Around Us) from book and learn
		question-answers from notebook.
5	COMPUTER	Learn different parts of computer.
		Learn full forms.
		Read Ch-2 (Computer Software and Hardware) from book and learn Q/A from notebook.
6	Art & Craft	Complete Page No. 4 to 12 in Art book.
0	Ant & Cran	Make 5 fruits drawing and color it.

Note – Do given worksheets in neat and clean handwriting.

CLASS-III SUBJECT: ENGLISH

ENGLISH

Homework

Q1) Read the passage and answer the questions that follow.

Ten minutes later I undid my seat straps, pushed gently on the sides of my seat, bent my knees and floated slowly backwards out of my seat. I sat on the ceiling of my cabin and smiled down at Mary.

Mary also undid her straps and pushed the seat. But she pushed too hard and shot up to the ceiling. Helen and I had to catch her.

I really love floating in space. We know people on the earth were watching us and we tried to put on a really good show. We probably looked like three people swimming under water.

Then we strapped ourselves into our seats and had our first meal. That's a difficult thing, too. If you don't spear the food properly with a fork, it floats away all over the place. Most of Mary's food floated away. We had to chase it round the cabin. The TV audience loved that.

- 1. Why were the women floating and not walking?
- 2. Where did the writer sit?

3. Why did the three astronauts put up a really good show?

- 4. What did they pierce their food with?
- 5. What did the TV audience love? Why do you think they enjoyed it?

25)	Write the	common no	ouns for	these	groups	of	proper	noun	IS.
201	TTARCE LINE	common m	Uterray TOT	erre oe	Broups	~	proper		

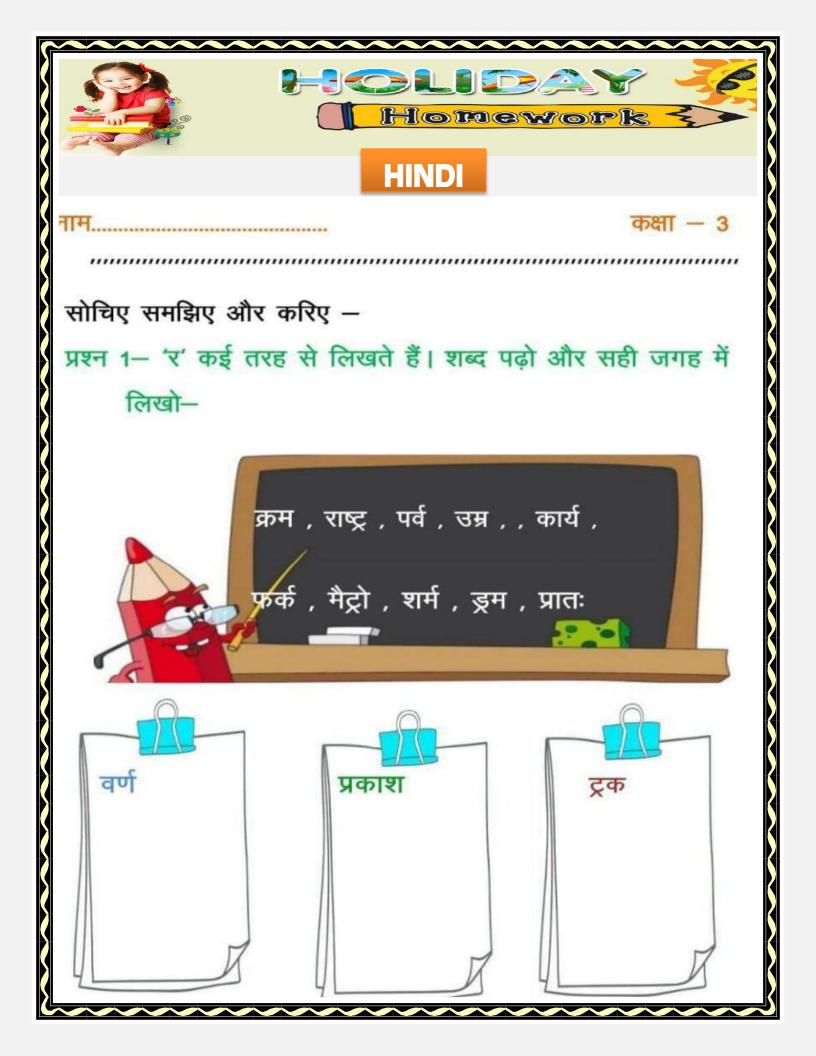
- 1. New York, Delhi, NAGPUR
- 2. India, China, Pakistan
- 3. BPL, Videocon, Sony
- 4. Mahabharta , Bible , Bhagwat Geeta
- 5. Rajiv Gandhi, NarendraModi

(6) Write a short paragraph in about 40-50 words on "A Visit to Zoo". Use these Value points to vrite the paragraph.

- How did you get the chance for this trip?
- What preparations did you do for this trip?
- What all did you see in the zoo?
- What did you enjoy the most there?
- What all activities did you do there?
- Why are animals important for us?

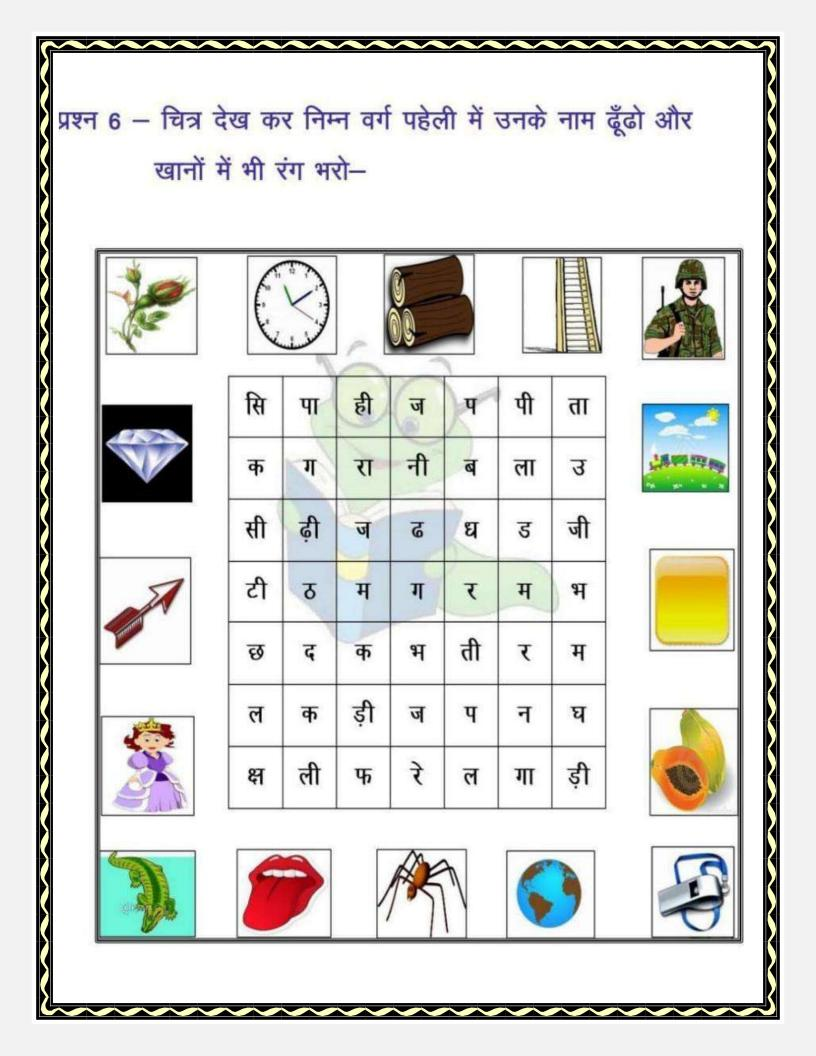
Ins-

			~~~~			
22) Write	proper noun	s (special nai	nes) for the fo	llowing comn	ion nouns.	
		) ( Col	gate	$\langle$	Amul	$\sum$
$\langle \rangle$	$\overline{}$	7			$\langle \rangle$	
	>			/		
	Too	thpaste		$\langle$	Ice Cream	
					$\sim$	$\sum$
Q3) Rewr	ite the follow	ving sentence	s changing the	e gender of the	e underlined nouns.	
1.		oom was a you				
<u> </u>	The bridegi	ooni was a you	ing man.			
S						
2.	My sister kn	ows your husl	oand.			
	÷.					
3.	My uncle is a	a good host.				
S						
<b>S</b>						
4.	This girl is n	ny niece.				
S						
5.	The headma	etor advisod t	he boys to work	chard		
J.	The neauma	ister auviseu t	he boys to work	x nar u.		
[4] Circle	the odd one	out.				
1.	sty	den	nurse	nest	hive	
2.	steel	wood	iron	brass	book	
<						
3.	teacher	library	doctor	patient	lawyer	
4.	Yamuna	coffee	Thames	Nile	Narmada	
5.	calf	рирру	dog	kitten	cub	
	0.050.0444/6		603305-02 🐭		-2000 Stronger	





प्रश्न	2– दिशाओं के नाम लिखो –
(क)	सूर्य से निकलता है और
	में डूबता है।
(ख)	हिमालय भारत के में है।
(ग)	कन्याकुमारी भारत के में है।
प्रश्न 3-	– हिन्दी के समाचार–पत्र और पत्रिकाएँ पढ़ो। किन्हीं दो के नाम लिखो।
	समाचार—पत्र पत्रिकाएँ



		-		oliday 🥳
				Homework <>>
72	T			MATHS
			v	WORKSHEET- 1
1.	Circle the larg	est number-		
a)	526	517 562	2	518
b)	679	697 682	7	678
c)	3298	3169 353	78	3346
d)	8123	8569 826	68	8939
2.1	Write the place a) 5467 b) 2583 c) 3729 d) 5094	e value and face	value	ue of each digit in the following numbers -
a.		<b>sign &gt;, &lt; or =.</b> 5,869 1,245		
c.	6,891	9,895		
d.	2,013	3,102		
. Wri	a) 765I =	following in the		anded form.
S. Wh	at comes befo BEFORE	re and after to the NUMBERS		iven numbers? FTER
	DEFORE	789	AFI	
Ð		5299	5 10	
a b c		789		
) 525				

#### b) 320

c) 927

#### 7. Complete the series:

#### a)

2001	2002			2005
2006		2008		
2011			2014	

#### b)

8601		8603		8605
	8607		8609	1
8611			8614	
	8617			8620

#### 8. Write the short form of the following----

- a) 900 + 30 + 2 = _____
- b) 700 + 2 = ____
- c) 100 + 20 + 3 = _____

#### 9. Circle the smallest number.

a) 412, 455, 318, 680

b) 213, 549, 414, 893

c) 766, 805, 795, 545

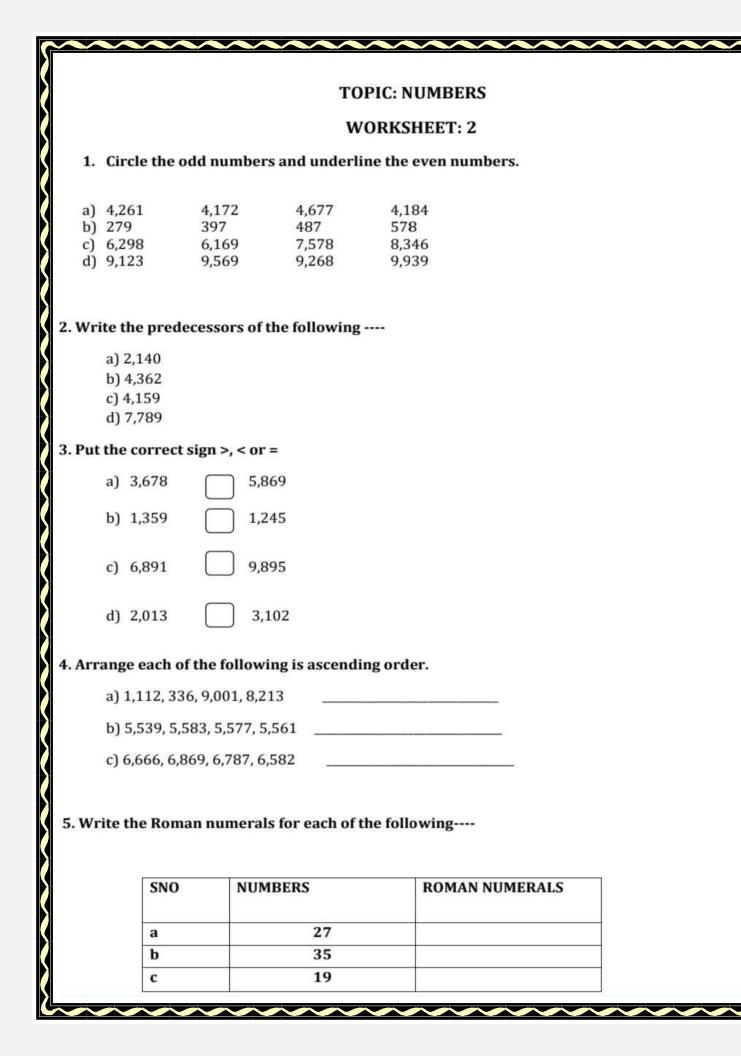
#### 10. Write the numeral for each of the following ----

a) Seven thousand eight hundred and ninety-two _____

b) Five thousand six hundred and twenty-one _____

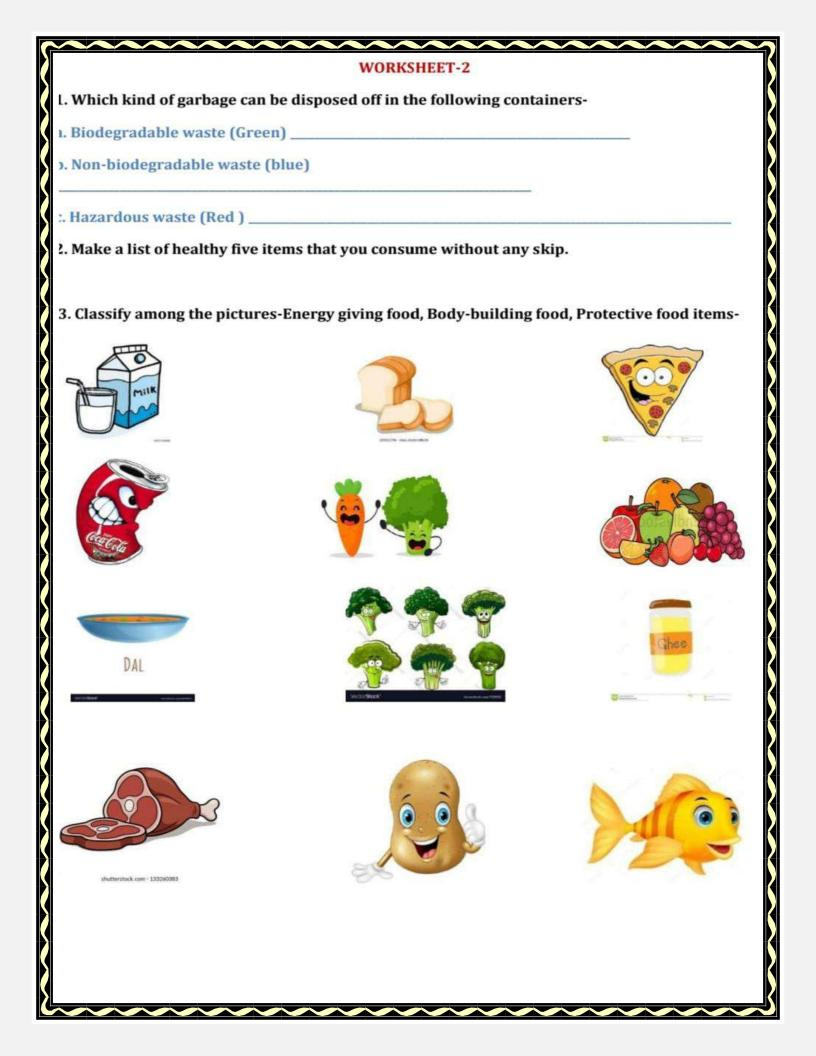
c) Nine thousand nine hundred and ninety-nine _____

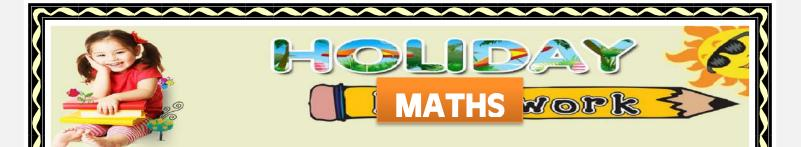
d) Six thousand and six hundred _____



c) 787
lest 4-digit numbers with given digits.   5 2
ng in descending order.
rs with given digits

ſ	
	HOLLOAV Homework E.V.S
S	WORKSHEET-1
S	1. Write any four ill effects of eating junk food.
Ś	1.
ζ	2
	3
	4
Ì	
Ì	State whether the following statements are true or false-
$\mathbf{i}$	a. Garbage attracts disease causing germs
Ì	b. A clean house is not very important for our health
	c. Pesticides are harmful chemicals
	d. Big cities have multi-storeyed buildings and houses
	e. Microwave cooking is an oldest method of cooking
Ì	g
Ì	
)	Choose the correct option-
)	a are mostly found in villages.
X	. Kutcha
S	. Pucca
S	b. We must spray our house with
5	.Pesticides
S	.Water spray
S	c. We must keep our house neat and
>	.dirty
$\left  \right\rangle$	.clean
2	d. To stay healthy ,We must drink plenty of
Ì	.water
Ś	.cola
<	
74	





### ACTIVITIES

- a) Make a chart on tables 2 to 15.
- b) Make a pen stand by using waste material
- c) Make a beautiful bookmark.



ENJOY